2022 Parks, Arts & Recreation Plan: Public Input Summary

Olympia Parks · Arts · Recreation Experience It

Overview

- Why we plan
- Supporting Plans
- Accomplishments
- Public Engagement
- What we learned
- Equity tool
- Next Steps
- Questions



Why We're Updating Our Plan...

- To keep current on Olympians' priorities
- To be eligible for WA RCO grants (\$7M since 2016)
- To set the stage for integrating Equity, Inclusion & Belonging
- To incorporate Climate mitigation and adaptation measures





Supporting Plans & Studies

- **Comprehensive Plan**
- ADA Assessment and Transition Plan
- West Bay Park Recreation, Trail & Restoration Analysis Report
- Kaiser Woods Park Design
- Karen Fraser Woodland Trail Phase III **Route Feasibility Analysis**
- LBA Woods Trail Improvement Plan
- **LERN Recreation Program Review**
- Yelm Hwy Park Master Plan (in-progress)
- Regional Aquatic Facility Feasibility Study (in-progress)









Major Accomplishments Since 2016

- Purchased 368 acres of park land
 - LBA Woods, Kaiser Woods, Yelm Hwy Park, and 4 Neighborhood Parks
- Eight new construction projects
- \$5 million invested in Major Maintenance & ADA projects



Olympia Parks, Arts and Recreation (OPARD) uses performance measures to determine and to communicate levels of success in delivering services to the community. This data-based approach measures whether the Department is meeting expectations in many different areas including park acres, park condition, recreation activities, and park asset management.

This report will:

- Highlight SIGNIFICANT ACCOMPLISHMENTS achieved throughout the year
- Track and report 33 DATA-BASED PERFORMANCE MEASUREMENTS broken down by Division.

Major Accomplishments Since 2016

Stewardship/Maintenance:

- Established a dedicated Park Ranger Program
- Expanded the Volunteers in Parks Program
- Implemented Pesticide Free Parks Recreation:
- Oly on Ice at the Isthmus Park
- Partnered with The Bridge Music Project
- Increasing revenue each year (prior to COVID)

Arts:

- Established Olympia Poet Laureate
- Art Crossings project
- Arts, Culture and Heritage (ArCH) Plan



Public Engagement Overview

Summer & Fall 2020

- Survey #1
 - Online @ Engage Olympia
 - Paper surveys at 19 Free Lunch Sites (English, Spanish, Vietnamese)
 - 252 responses
- Youth Summer Camps

 Mini-survey
 "Design Your Dream Park" exercise
- Ideas Tool on Engage Olympia • 7 Questions, 63 Ideas



Survey #1 - Top Themes

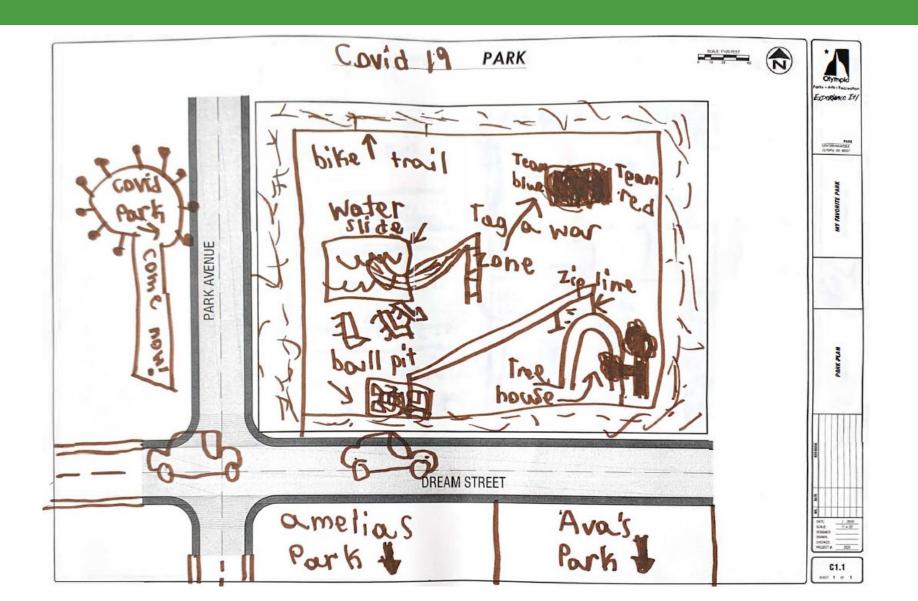


- Olympians love their access to trails, the waterfront, and that parks are plentiful.
- They'd like to see a public pool, more skate parks, and more restrooms.



Day Camp Dream Parks





Park Elements You Wish We Had in Olympia...



Asphalt pumptrack by Velosolutions



Leavenworth, Bellingham and several cities in Oregon all have the...

Covered skate park!



A place for people of all ages to be active and have fun together...

Naturescape Playgrounds/Parks



I would love to see more playgrounds like some of my favorites in...

8

Music at the park





Musical installations are a great hands on addition for all ages ...

Share

22 💙

Share

10 💙

Share

are

8 💙



4 💙

Public Engagement Overview

Winter 2020/21 & Spring 2021

- Survey #2
 - o Random Sample Survey
 - \odot Paper surveys mailed to City & Olympia UGA residents
 - \circ 515 responses
- Advisory Committees & Council Review of Public Input
 PRAC – April 15, 2021
 Council – April 20, 2021
 Arts Commission – May 13, 2021
 Planning Commission – June 7, 2021
 Coalition of Neighborhood Associations – June 14, 2021



Random Sample Survey - Methodology

- Method of Administration
 - By mail and online to randomly selected households throughout the City and UGA
- Sample Size Goal: 500
 - 515 surveys completed
 - Margin of error: +/- 4.3% at the 95% level of confidence
- Demographics of survey respondents accurately reflects the actual population of the City
- Consultant's overview of results recorded at PRAC meeting on 4/15/21



Random Sample Survey Results



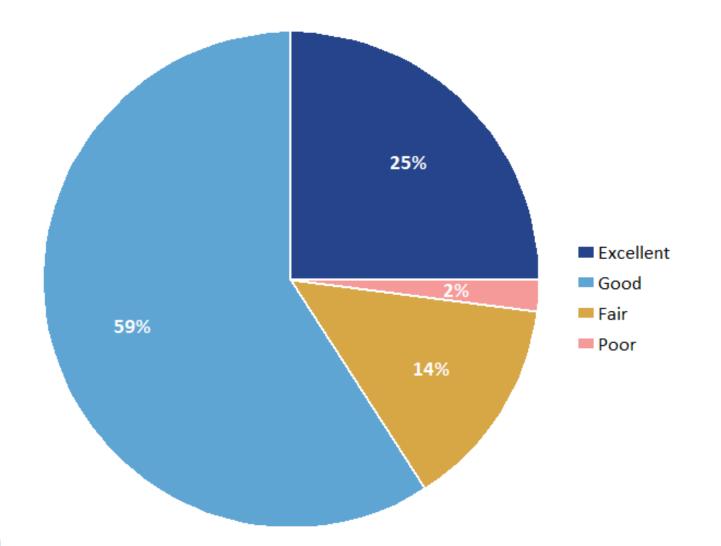
Q11. Have you or any member of your household visited any City of Olympia parks during the last 12 months? by percentage of respondents 83% Yes No 17%

Source: ETC Institute (2021)

53% of Households That Have Visited Parks in the Past 12 Months, Have Visited Them at Least Once a Week

Q11a. Overall, how would you rate the physical condition of all the City of Olympia parks you have visited?

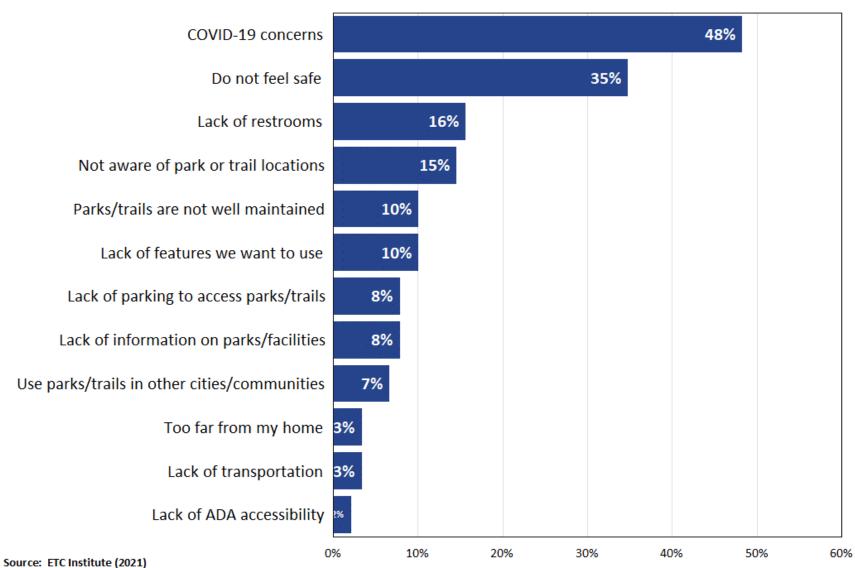
by percentage of households that have visited parks in the past 12 months



Source: ETC Institute (2021)

84% of Households Rated Parks as "Excellent" or "Good"; Only 2% Rated Parks as "Poor"

Q11d. If your household has <u>not</u> visited any City of Olympia parks during the past 12 months, please <u>check all</u> of the following reasons you have <u>not</u>.



by percentage of households that have not visited parks in the past 12 months

Top Barriers to Using Parks Are COVID-19 Concerns and Lack of Feeling of Safety

Q9. Please rate your satisfaction with the following City of Olympia Parks, Arts, and Recreation services.

by percentage of respondents using a 5-point scale, where 5 means "very satisfied" and 1 means "very dissatisfied" (without "don't know")

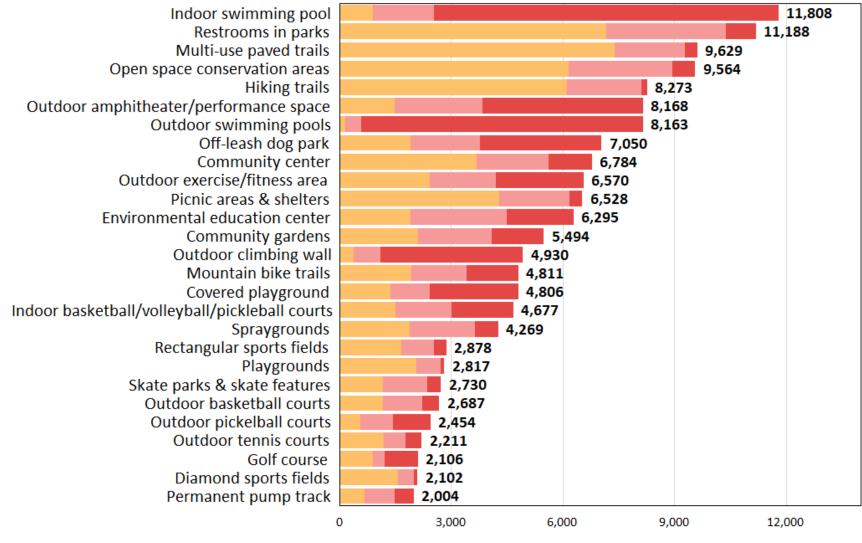
Quality of public art collection	24%		40%		30% <mark>5%</mark>	
Quality of The Olympia Center	17%		41%	33%		7% 3%
Availability of info about programs & facilities	18%	1	37%	30%		13% ^{2%}
Quality of customer assistance/responsiveness by staff	21%		33%	41%		4% %
Maintenance of parks	11%	41%	6	33%		11% <mark>4</mark> %
Ease of registering for programs	18%	3	4%	40%		<mark>6%</mark> 2%
Fees charged for recreation programs	15%	34%	6	40%		<mark>9%</mark> 3%
Youth recreation programs	17%	325	%	43%		7% 2%
Ease of renting shelters, gyms, or meeting rooms	18%	30	%	43%		7% 2%
Park & facility accessibility (ADA compliant access)	11%	36%		42%		8% 3%
User friendliness of City website	10%	36%		41%		9% <mark>4</mark> %
Quality of athletic fields	15%	31%		44%		8% 2%
Quality of habitat management	12%	33%		40%		12% ^{3%}
Community/special events	9%	34%		46%		<mark>9%</mark> 3%
Adult recreation programs	12%	27%		50%		9% 2%
Park/facility rule awareness & enforcement	9%	27%	4	10%	17%	8%
Shelter, gym, or meeting room rental availability	11%	25%		52%		10% ^{2%}
Quality of volunteer opportunities	13%	23%		55%		7% 3%
Recreation programs for adults over 55 years of age	11%	23%		50%	1	. 3% 3%
0	%	20%	40%	60%	80%	100
Source: ETC Institute (2021)	Satisfied	Satisfied	Neutral Di	ssatisfied 📕 Very	Dissatis	fied

Source: ETC Institute (2021)

For All Services, 25% or Less Are Dissatisfied

Estimated Number of Households Whose Need for Facilities/Amenities Are Being 50% Met or Less

by number of households (based on an estimated 23,707 households in the City of Olympia, Washington)



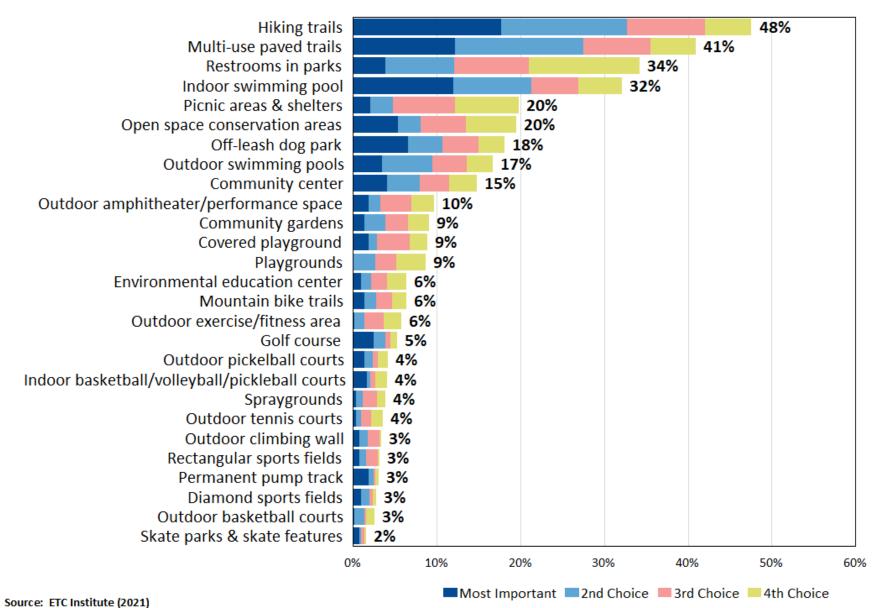
Source: ETC Institute (2021)

50% Met 25% Met 0% Met

Highest Unmet Need is for Indoor Swimming Pool

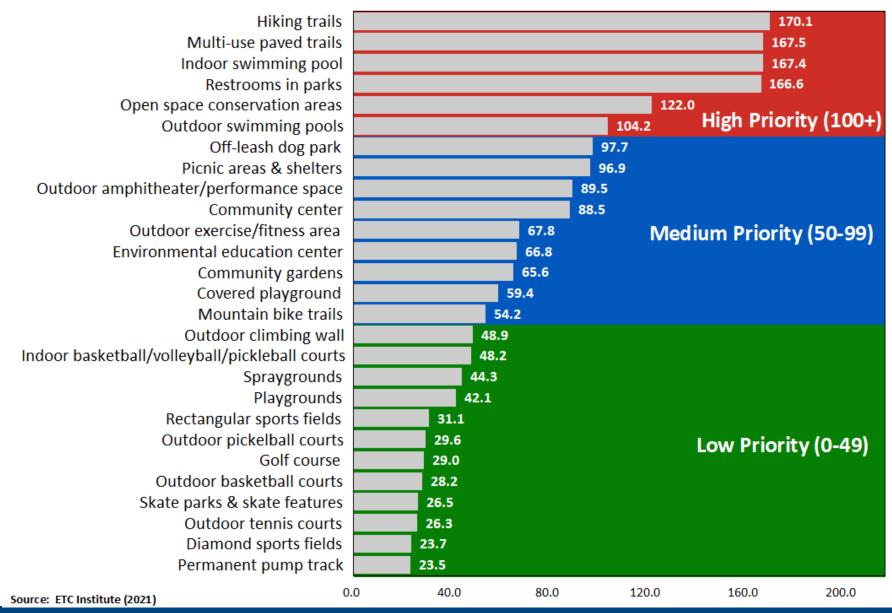
Q8. Facilities/Amenities That Are Most Important to Households

by percentage of households who selected the items as one of their top four choices



Trails, Restrooms, and Swimming Pools Were Top Choices

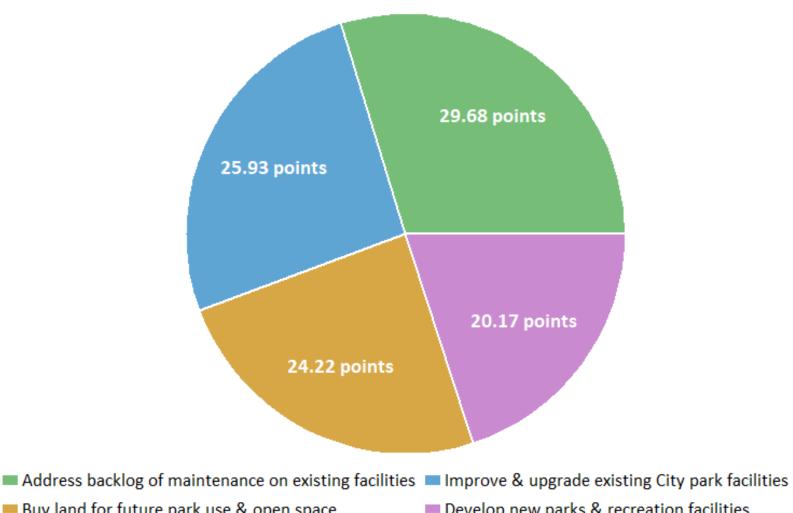
Top Priorities for Investment for Parks and Recreation Facilities/Amenities Based on the Priority Investment Rating (PIR)



High Priority Items Benefit the Largest Number of Residents

Q2. If you were going to distribute 100 points to indicate your priorities for the Parks, Arts and Recreation Department, how many points would you give to each of the following?

by percentage of respondents



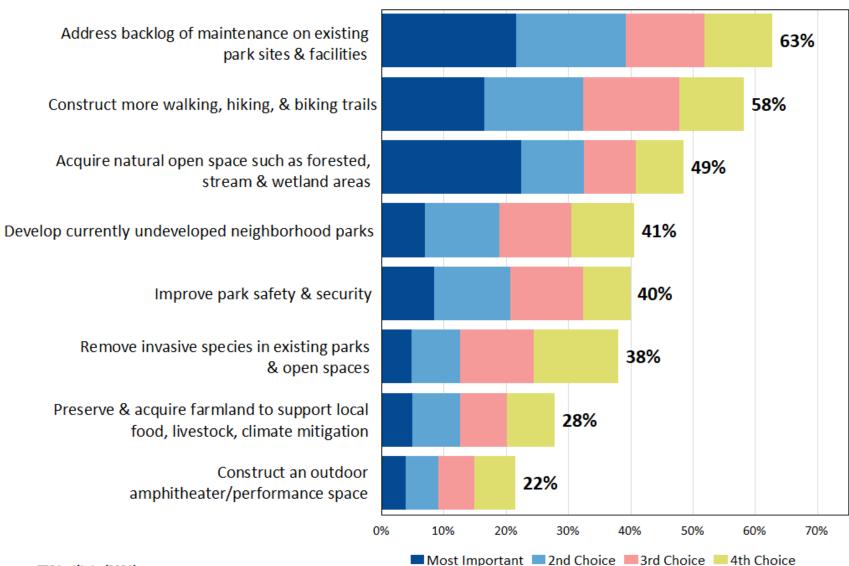
Buy land for future park use & open space

Develop new parks & recreation facilities

Source: ETC Institute (2021)

Fairly Even Split Suggesting a Balanced Approach

Q6. Potential actions to imrpove the parks and recreation system that are the most important to households



by percentage of households who selected the items as one of their top four choices

Source: ETC Institute (2021)

Prioritizing Maintenance and Trail Construction are Most Important to Households

Random Sample Survey Results





- 1. Hiking Trails (PIR=170.1)
- 2. Multi-use Paved Trails (PIR=167.5)
- 3. Indoor Swimming Pool (PIR=167.4)
- 4. Restrooms in Parks (PIR=166.6)
- 5. Open Space Conservation Areas (PIR=122.0)
- 6. Outdoor Swimming Pools (PIR=104.2)

Equity Analysis for Prioritization of Future Park Development



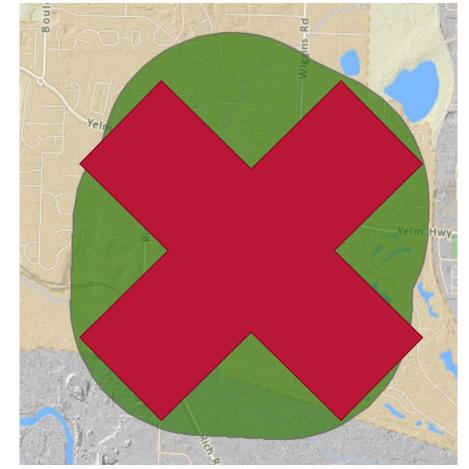
Goal of Analysis:

Look at equity-associated demographic parameters in the undeveloped park service areas to help inform the order in which future parks are developed.

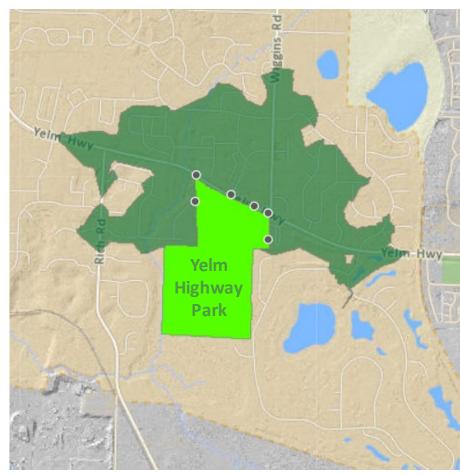


Park Service Area

- ½ mile distance (10 min. walk)
- Along street/trail network
- Starting at park entrances



1/2 Mile - "As the Crow Flies"



1/2 Mile - Along Street/Trail Network

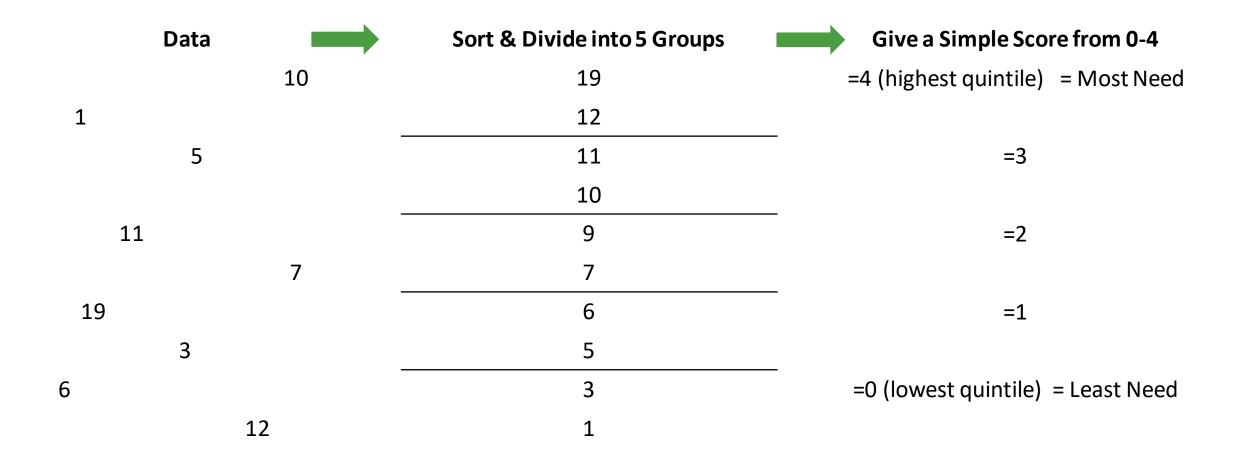
Demographic Parameters

Criteria	Exact Variables
Poverty	2018 Households Below the Poverty Level
Race/Hispanic	2020 Total Non-White and White Hispanic
Age 65+ and <18	2020 Total Population 65+ 2020 Total Population Age <18
Multi-Family	2018 Housing: Multi-Family

- All 2018 variables from 2013-2018 American Community Survey
- All 2020 variables from ESRI 2020 Updated Demographic Data
- All calculations created using ESRI's Community Analyst software



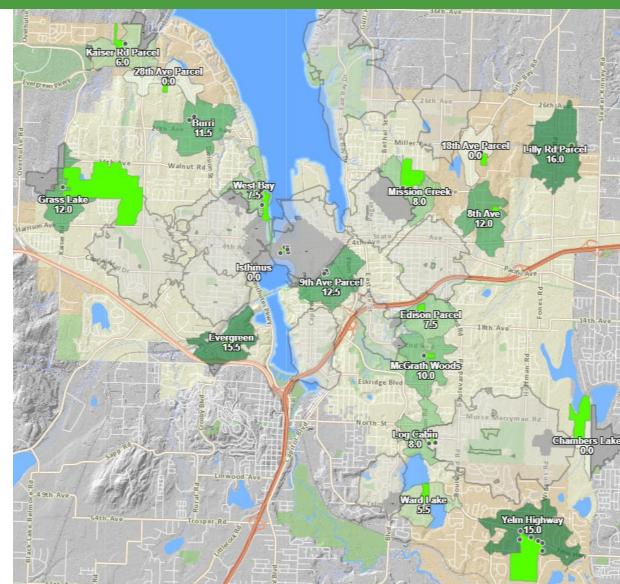
Quintile Statistical Method



Results



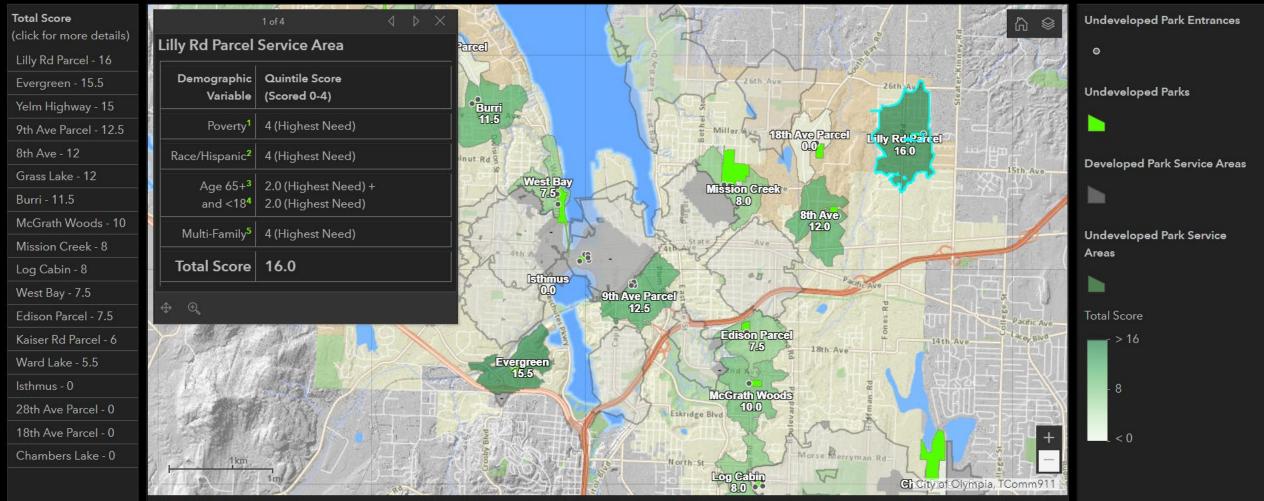
Park	Total Score
Lilly Rd Parcel	16
Evergreen	15.5
Yelm Highway	15
9 th Ave Parcel	12.5
8 th Ave	12
Grass Lake	12
Burri	11.5
McGrath Woods	10
Mission Creek	8
Log Cabin	8
West Bay	7.5
Edison Parcel	7.5
Kaiser Rd Parcel	6
Ward Lake	5.5
Isthmus	0
28 th Ave Parcel	0
18 th Ave Parcel	0
Chambers Lake	0



Interactive Web Map

Equity Analysis for Prioritization of Future Park Development

Undeveloped parks were scored based on who they would serve with the goal of advancing equity. Click polygons for details.



Data details: 1/2 mile service areas were evaluated into quintiles based on 2020 Total Population, ¹2018 Households Below the Poverty Level, ²2020 Total Non-White and White Hispanic, ³2020 Total Population 65+, ⁴2020 Total Population Age <18, and ⁵2018 Housing: Multi-Family. All 2018 variables are from the 2013-2018 American

Top Themes Moving Forward

- Balance of investments
 - o Acquisition
 - \circ Maintenance
 - \circ Development
- Major projects are still priorities
- Trails
- Swimming Pool
- Restrooms
- Equity
- Climate





Timeline & Next Steps

(ÅÅ)

- Public Review Draft September 2021
 - Engage Olympia
 Parks & Recreation Advisory Committee
 Arts Commission
- Revised Draft December 2021

 City Council Public Hearing January 2022
 City Council Approval February 2022
- RCO Deadline March 1, 2022





For More Parks Plan Details: olympiawa.gov/parksplan