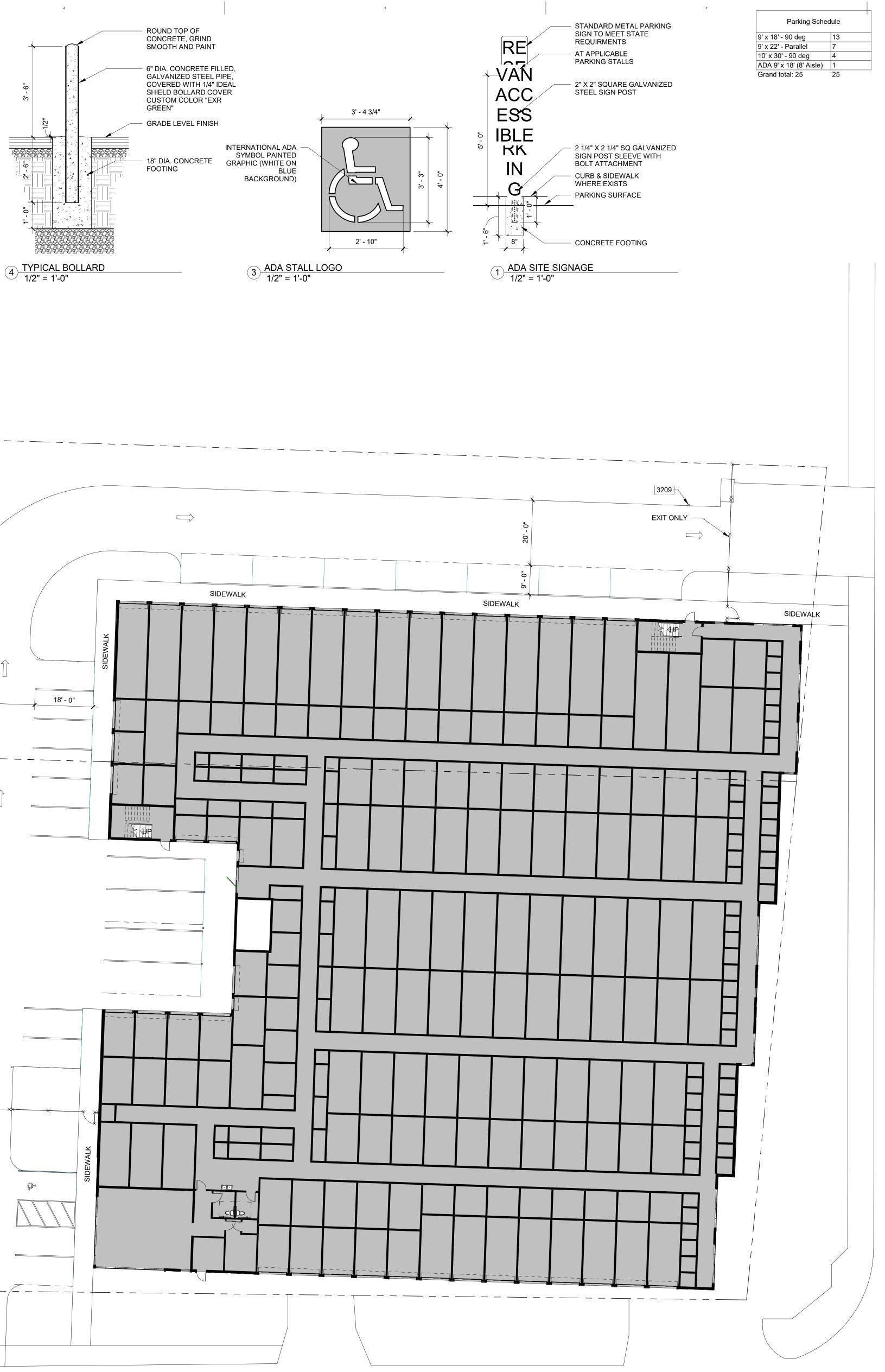
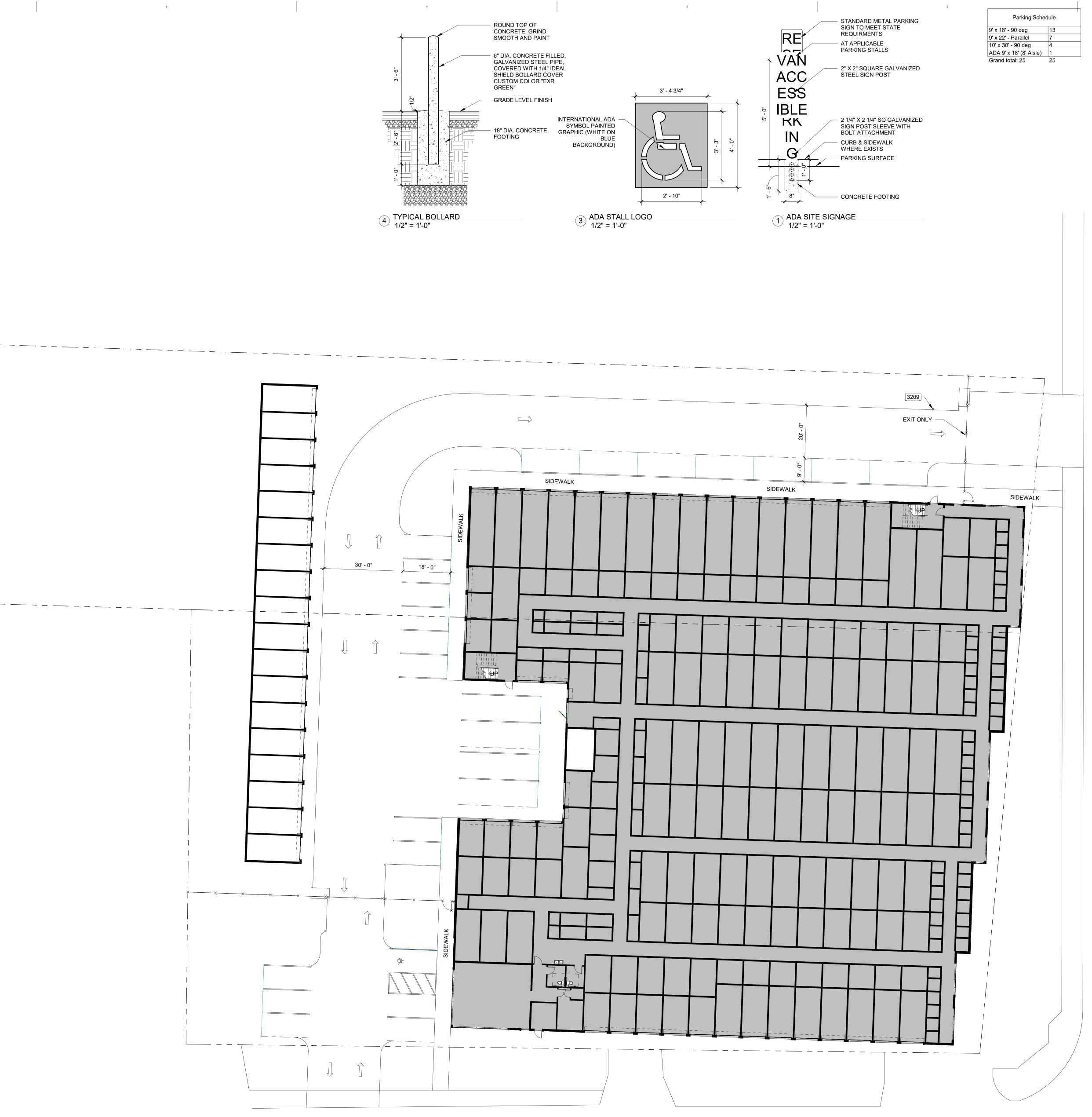
6 5 a \_\_\_\_\_ \_\_\_\_\_ - - - -٥





3

2 1



2 SITE PLAN 1/16" = 1'-0"

6

## SITE NOTES

- 1. ALL HARDSCAPE TO BE A MINIMUM OF 4" THICK AIR ENTRAINED CONCRETE OVER 6" ROAD BASE, UNO. 2. GRADING AT THE BUILDING SHALL HAVE A 5% MINIMUM SLOPE AWAY FROM THE BUILDING FOR A MINIMUM OF 10'-0", UNO. CONCRETE SHALL BE SLOPED 2% AWAY FROM BUILDING.
- FINISH GRADE TO BE 6" BELOW TOP OF FOUNDATION, UNO. FINISH GRADE OF SOFTSCAPE SHALL BE 2" UNIFORMLY 4. BELOW PAVING SURFACES UNLESS NOTED OTHERWISE.
- REFERENCE CIVIL AND LANDSCAPE DRAWINGS ALL EXTERIOR SIDEWALKS, STAIRS AND LANDINGS TO HAVE 5. POSITIVE DRAINAGE BUT NO MORE THAN A MAXIMUM OF 1/4"
- SLOPE PER FOOT TO ALLOW POSITIVE DRAINAGE. ALL REBAR IN EXTERIOR APPLICATIONS TO BE EPOXY COATED.
- 6. ALL PARKING LOT LINES, ARROWS, NO-PARKING AREAS, ETC., LOCATIONS TO BE APPROVED BY ARCHITECT PRIOR TO APPLICATION.

## SITE LEGEND

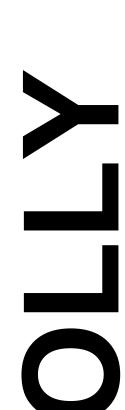
	CONCRETE SIDEWALK/DRIVEWAY
	ASPHALTIC PAVEMENT
$\begin{array}{cccc} \psi & \psi & \psi & \psi \\ \psi & \psi & \psi \end{array}$	LANDSCAPING, TURF LAWN OR XERISC
	PROPERTY LINE
	BUILDING OFFSET LINE

## **KEYNOTES**

3209 ENTRANCE KEYPAD



PROFESSIONAL SEAL:



\_\_\_\_\_

ISCAPE