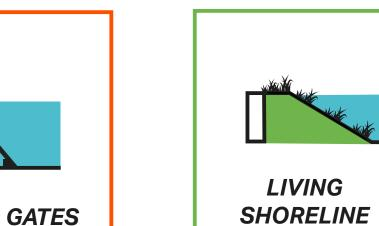
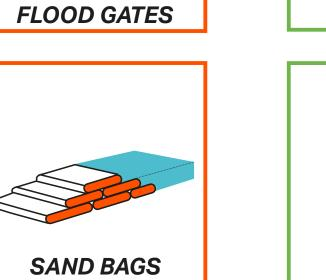


Menu of Sea Level Rise Adaptation Strategies








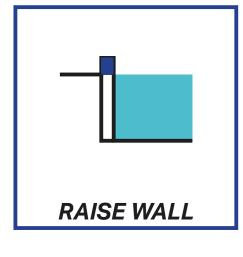













PERMANENT


FLOOD

PROTECTION

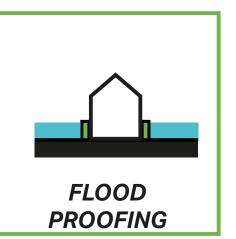









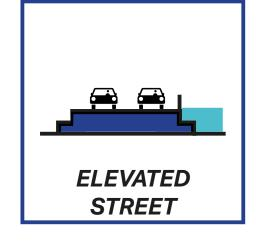
MANAGEMENT




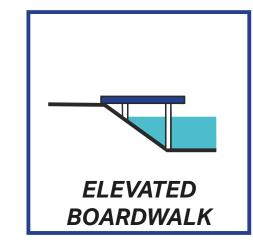




WALL







Examples of Physical Strategies:






ELEVATED STRUCTURES


















Non-Physical Strategies:

Governance

Update design standards Update building code Floodplain Management Interagency partnerships

<u>Informational</u>

Tide station installation Groundwater observations Measure subsidence Modeling studies

Operational

Traffic detours Emergency response