OLYMPIA-LACEY AREA





Population: 177,704

Area: 109 miles²

Households: 72,632

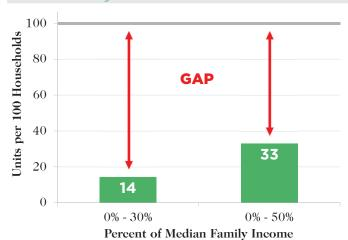
Median Family Income: \$75,000

Low-income Renter Households: 15,250

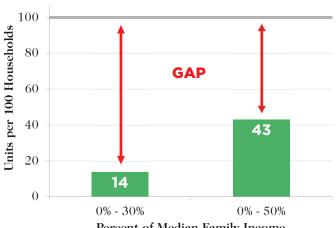
Subsidized Housing Units: 3,170

Affordable Housing Gap

Affordable and Available Housing Units for Every 100 Households



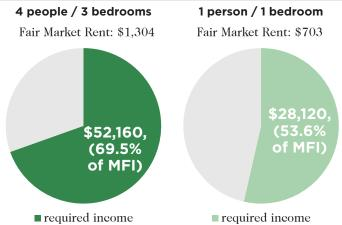
Forecasted Affordable and Available Housing Units for Every 100 Households in 2019



Percent of Median Family Income

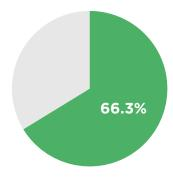
Housing Market

How Much of the Median Family Income (MFI) Must a Household Earn to Afford Rent?



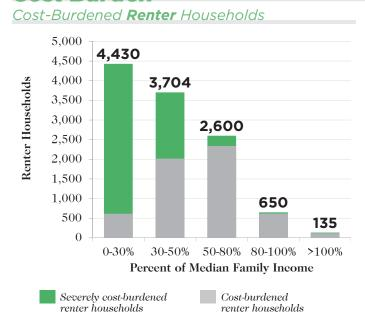
How Much of the Housing Stock Can the Median Family Income Afford to Buy?

Maximum Affordable Home Value: \$292,675



■ % of owner-occupied homes that are affordable

Cost Burden

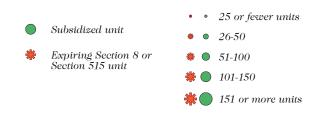


Cost-Burdened Homeowner Households



Subsidized Housing Inventory

Subsidized Housing Units, Including Those That Are Scheduled to Expire by 2017

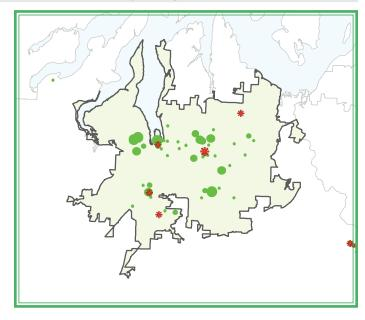




Sites: 59

Units: 3,170

Section 8/Section 515 units set to expire by 2017: 259



Are There Enough Subsidized Units for Eligible Renter Households at Different Income Thresholds?

% of Median Family Income	Renter Households	Subsidized Units for Which They Are Eligible*		Units per 100 Households
		#	%	Housellolus
0% - 30%	5,430	2,227	100.0%	41
30% - 50%	4,165	1,753	78.7%	42
50% - 80%	5,655	95	4.3%	2
80% - 100%	2,949	0	0.0%	0

^{*} Income eligibility was not available for all units in the inventory